#### INVESTOR PRESENTATION Q4 & FY19 RESULTS MAY 2019



## DISCLAIMER



This presentation has been prepared by Tribhovandas Bhimji Zaveri Limited ("TBZ") for informational purposes only and does not constitute or form any part of any offer, invitation or recommendation to purchase or subscribe for any securities in any jurisdiction, and no part of it shall form the basis of, or be relied upon in connection with, any contract or commitment on the part of any person to proceed with any transaction.

The information contained in this presentation has not been independently verified. No representation or warranty, express or implied, is made and no reliance should be placed on the accuracy, fairness or completeness of the information presented or contained in these materials.

Any forward-looking statements in this presentation are subject to risks and uncertainties that could cause actual results to differ materially from those that may be inferred to being expressed in, or implied by, such statements. Such forward-looking statements are not indicative or guarantees of future performance. Any forward-looking statements, projections and industry data made by third parties included in this presentation are not adopted by the Company and the Company is not responsible for such third party statements and projections.

This presentation may not be all inclusive and may not contain all of the information that you may consider material. The information presented or contained in these materials is subject to change without notice and its accuracy is not guaranteed. Neither the Company nor any of its affiliates, advisers or representatives accepts liability whatsoever for any loss howsoever arising from any information presented or contained in these materials. This presentation cannot be used, reproduced, copied, distributed, shared or disseminated in any manner. No person is authorized to give any information or to make any representation not contained in and not consistent with this presentation and, if given or made, such information or representation must not be relied upon as having been authorized by or on behalf of TBZ.



## DISCUSSION SUMMARY

- Q4 & FY19 Results Update
- About Us
- Operational Summary
- Business Model

## FY19 RESULT HIGHLIGHTS



In Rs Mn



## Q4 FY19 RESULT HIGHLIGHTS

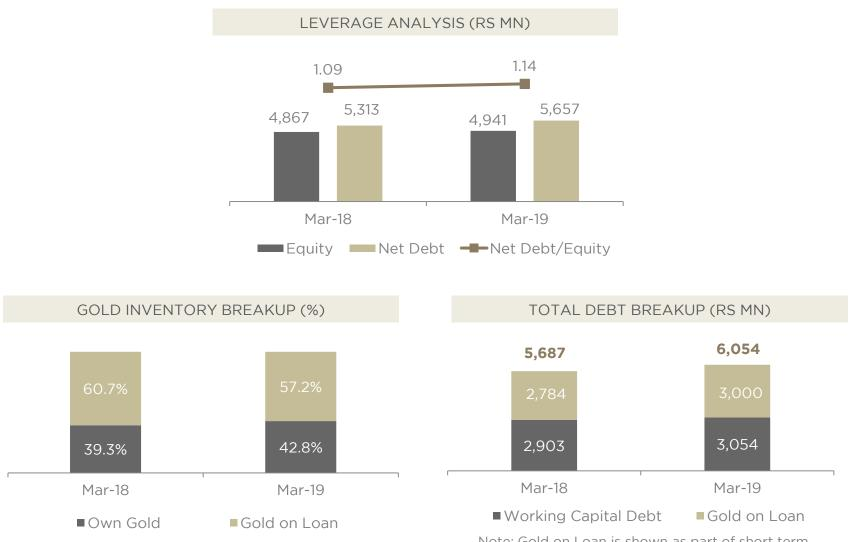


In Rs Mn



#### FY19 BALANCE SHEET UPDATE





Note: Gold on Loan is shown as part of short term borrowings, while some of the listed peers show it under current liabilities / trade payables

## Q4 & FY19 - KEY RESULT TAKEAWAYS



#### **REVENUES & OPERATING MARGINS:**

- Revenues declined by 4.2% YoY
  - No contribution from Gudi Padwa festival which occurred in April 2019 compared to March 2018
  - Higher redemptions under KP scheme in Q4 FY18
- Gross margin declined marginally from 13.0% to 12.7% due to lower share of diamond jewellery (19.1% in Q4 FY19 vs. 20.9% in Q4 FY18)
- EBITDA & EBITDA margin declined in line with lower sales, while there was a modest increase in operating expenses

#### BALANCE SHEET:

- Inventory and total debt remained stable during Q4 FY19
- During FY19, inventory increased by 16.2% and debt increased by 6.4%, as the company added 5 new stores
- Finance Cost increased in line with incremental debt. The average cost of debt was 7.9% in FY19 compared to 7.1% in FY18

#### RETAIL SPACE ADDITION

- 5 new stores were added in FY19
- Lucknow March 2019, Bengaluru January 2019, Ludhiana November 2018, Pune - October 2018 and Noida - August 2018
- Total store count 42 stores with ~123,219 sq. ft. spread across 30 cities in 14 states



## BRAND BUILDING & MARKETING INITIATIVES



- TBZ has been making consistent investments in its marketing activities to widen its customer base and promote the brand in India
- Recently TBZ appointed Bollywood actress Sara Ali Khan as new brand ambassador
- Sara Ali Khan will feature in several brand campaigns endorsing the 'TBZ-The Original' brand across India
- Launched Sitara Affordable diamond jewellery collection range with Sara Ali Khan







#### EXCLUSIVE GOLD COLLECTION


Elegantly handcrafted Gold Jewellery for every occasion



#### EXCLUSIVE JADAU COLLECTION

Elegantly handcrafted Jadau Jewellery for every occasion







Surprisingly Affordable Diamond Jewellery





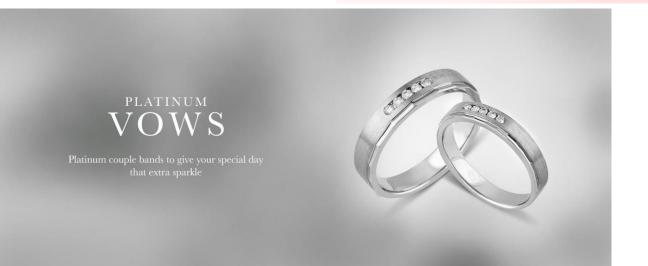












## Q4 & FY19 - PROFIT & LOSS STATEMENT



Particulars (In Rs Mn) - Standalone	Q4 FY19	Q4 FY18	YoY %	FY19	FY18	YoY %
Net Revenues	4,155	4,336	-4.2%	17,638	17,514	0.7%
COGS	3,629	3,774	-3.8%	15,149	15,053	0.6%
Gross Profit	526	562	-6.4%	2,489	2,461	1.1%
Gross Margin (%)	<b>12.7</b> %	13.0%	-30 bps	14.1%	14.1%	6 bps
Personnel Expenses	185	177	4.2%	732	730	0.2%
Other Expenses	201	195	3.1%	1,019	1,000	2.0%
EBITDA	140	190	-26.1%	738	731	1.0%
EBITDA Margin (%)	3.4%	4.4%	-100 bps	4.2%	4.2%	1 bps
Depreciation	28	21	33.6%	99	85	16.8%
Other Income	24	32	-22.8%	56	70	-20.4%
Interest Expenses	121	99	22.9%	464	397	16.7%
Profit Before Tax	15	101	-85.4%	231	319	-27.6%
Tax	3	31	-89.9%	78	108	-28.0%
PAT	12	70	-83.4%	153	211	-27.3%
PAT Margin (%)	0.3%	1.6%	-134 bps	0.9%	1.2%	-33 bps

## FY19 - BALANCE SHEET



Particulars (In Rs Mn) - Standalone	March-19	December-18	September-18	June-18	March-18
Shareholders Funds	4,941	4,931	4,823	4,879	4,867
Loan Funds	6,054	6,129	6,292	6,082	5,687
Gold on Loan	3,000	2,957	2,933	2,975	2,784
Working Capital Loan	3,054	3,172	3,359	3,107	2,903
Other Long Term Liabilities	77	97	76	70	62
Sources of Funds	11,073	11,157	11,191	11,031	10,615
Net Block	1,075	1,101	1,024	994	1,001
Other Long Term Assets	219	184	252	268	258
Inventory	11,869	11,880	11,558	10,765	10,218
Debtors	259	267	221	111	230
Cash and Bank Balance	397	403	328	415	374
Other Current Assets	492	475	401	170	116
Current Liabilities	3,239	3,153	2,593	1,692	1,581
Net Current Assets	9,778	9,872	9,915	9,769	9,357
Application of Funds	11,073	11,157	11,191	11,031	10,615



## DISCUSSION SUMMARY

- Q4 & FY19 Results Update
- <u>About Us</u>
- Operational Summary
- Business Model

#### WHY IS TBZ DIFFERENT ?



#### <u>Pedigree</u>

- 150+ years in jewellery business
- First jeweller to offer buyback guarantee in 1938
- Professional organisation spearheaded by 5<sup>th</sup> generation of the family

#### Strong Brand Value

- Healthy sales productivity
- High footfalls conversion 80%
- High ticket size Gold Rs 89 k, Diamond - Rs 103 k

#### Scalability & Reach

- 42 stores (123,219 sq. ft.)
- Presence 30 cities, 14 states Expansion Plan -
- ~150,000 sq. ft.

<u>TBZ</u>

SUSTAINABLE COMPETITVE ADVANTAGES

#### Design Exclusivity

- 29 designers (incl. 14 CAD)
- 8 10 new jewellery lines/year
- In-house diamond jewellery production
- Customer loyalty
- Premium pricing

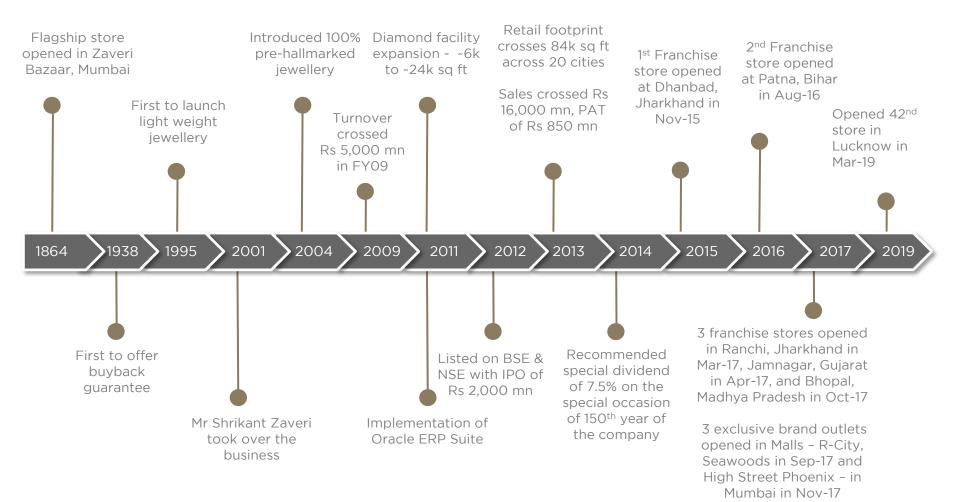
#### Specialty Wedding Jeweller

- ~ 65% of sales are wedding & wedding related purchases
- Compulsion buying
- Stable fixed budget purchases by customers

## KEY MILESTONES



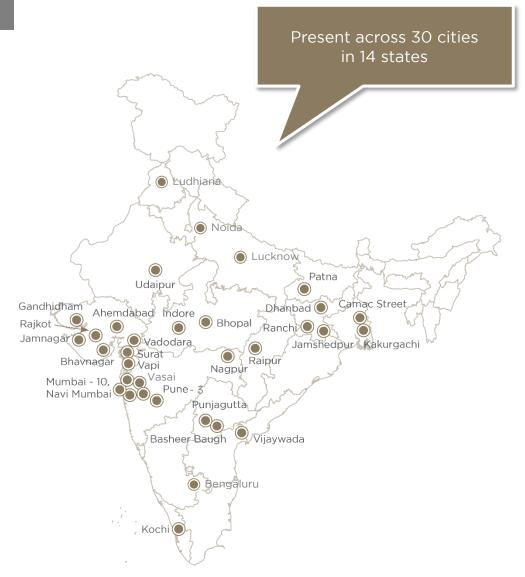
#### STRONG LEGACY OF MORE THAN 150 YEARS BUILT ON TRUST



17

## RETAIL PRESENCE





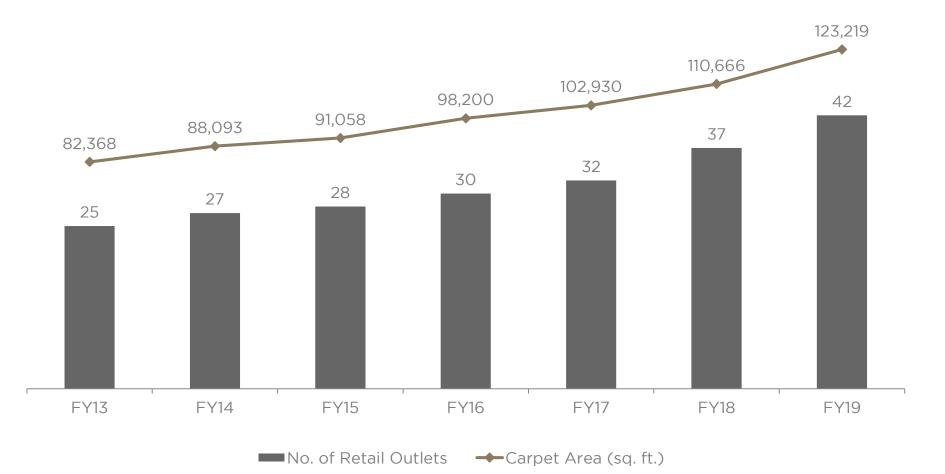
#### PAN-INDIA PRESENCE WITH 42 STORES WITH A RETAIL SPACE OF ~123,219 SQ. FT. SPREAD ACROSS 30 CITIES IN 14 STATES

NUMBER OF STORES	TILL DATE		
Large Format (> 2,000 sq. ft.)	32		
Small Format (<= 2,000 sq. ft.)	10		
Total Stores	42		
Total Area	~123,219		



#### RETAIL FOOTPRINT EXPANSION





19



## DISCUSSION SUMMARY

- Q4 & FY19 Results Update
- About Us
- Operational Summary
- Business Model

#### OPERATIONAL SUMMARY

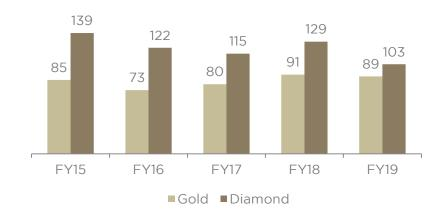


52,010 45,111 44,913 40,762 39,958 4,706 4,216 4,027 3,931 3,738 FY15 FY16 FY17 FY18 FY19 Gold Sales (kgs) Diamond Sales (cts)

**GOLD & DIAMOND VOLUMES** 

SSSG - TOTAL (%)

AVERAGE TICKET SIZE (RS '000)





SSSG: Same store sales value growth



## DISCUSSION SUMMARY

- Q4 & FY19 Results Update
- About Us
- Operational Summary
- Business Model

## BUSINESS MODEL: MANUFACTURING



PROCUREMENT


#### Gold

• Raw Material - Bullion

Sources:

- Exchange & purchase of old jewellery
- Bullion dealers
- Banks imported gold
- Banks domestic gold (gold deposits) on loan

- Gold jewellery manufacturing is outsourced.
- Vast nation-wide network of 150 vendors
- Each vendor has an annual gold processing capacity of more than 100 kg.
- These vendors are associated with TBZ since generations and are experts in handmade regional jewellery designs.



# MANUFACTURING

## BUSINESS MODEL: MANUFACTURING



PROCUREMENT

#### Diamond

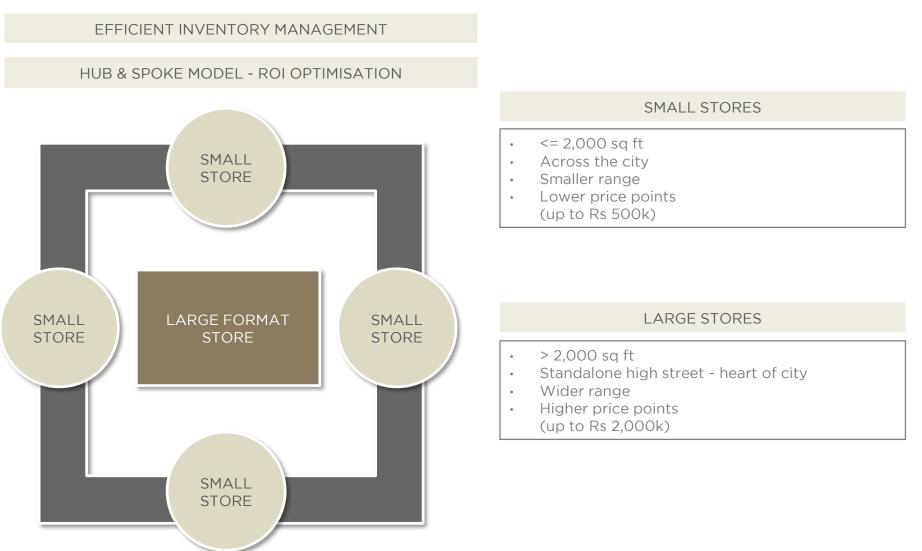
- Raw Material Cut & polished diamonds Sources:
- DTC site holders

- In-house diamond jewellery manufacturing leading to exclusive designs, lower costs, and higher margins
- Manufacturing facility at Kandivali, Mumbai spread over ~24,000 sq ft with capacity of ~200,000 cts (on dual shift basis).
- The facility also has capacity for 4,000 kg of gold refining and 4,500 kg of gold jewellery components manufacturing.



## **BUSINESS MODEL: RETAIL**





## BUSINESS MODEL: SCALABILITY



- TBZ has an expansion plan to increase its retail space from 123,219 sq. ft. at present to around 1,50,000 sq. ft. over near term.
- TBZ plans to carry out the expansion through mix of franchisee route and addition of its own stores.
- All the prospective expansion locations have already been identified backed by 2 years of extensive market research.



## GOLD METAL LOAN: EFFICENT SOURCING CHANNEL



#### GOLD METAL LOAN ORIGINATION

- TBZ takes 10 kg gold from a bank on lease on day 0.
- The contract for gold lease is 180 days.
- TBZ provides a bank guarantee worth 110% of gold leased.
- Total Financing cost (interest on gold lease plus bank guarantee commission) to TBZ is ~3.5% p.a.

#### GOLD METAL LOAN REPAYMENT

- TBZ repays the gold daily based on actual sales of gold jewellery.
- The bank converts 1 kg of gold on lease as a sale to TBZ at a reference rate set by them as on day 1.
- TBZ books a purchase of 1 kg of gold.
- The balance 9 kg worth of gold continues to remain on lease.
- TBZ again replenishes the inventory by taking 1 kg of gold on lease from bank on day1.
- Since TBZ's gold jewellery inventory turns 2-3 times, it repays the gold lease before 180 days.

#### GOLD METAL LOAN ADVANTAGES

- Interest Cost Savings: Borrowing cost on gold lease is significantly lower compared to working capital borrowing cost.
- **No Commodity Risk:** Since gold is taken on lease, there is no gain if gold prices increase or loss if gold prices decrease.

#### GOLD METAL LOAN LIMITATIONS

- **Sharp increase in gold prices:** Gold lease is marked to market on a daily basis. So any increase in gold price will cause TBZ to top up its bank guarantee.
- **Bank Guarantee limitations:** Bank guarantee issued by the bank to TBZ is based on the drawing power enjoyed by TBZ.
- **Contract Period:** If TBZ is unable to sell the gold on lease within 180 days, then they will have to convert the balance unutilized gold to purchase.

## AWARDS & RECOGNITION



- "DIAMOND VIVAH JEWELLERY OF THE YEAR" Retail Jeweller India Awards - 2018
- "INDIA'S MOST PREFERRED JEWELLERY BRAND" UBM India - 2017
- "BEST RING DESIGN OVER Rs. 2,50,000" JJS-IJ Jewellers Choice Design Awards - 2016
- "TV CAMPAIGN OF THE YEAR" 12th Gemfields Retail Jeweller India Awards - 2016
- "DIAMOND JEWELLERY OF THE YEAR" 12th Gemfields Retail Jeweller India Awards - 2016
- "BEST NECKLACE DESIGN AWARD- 2016" JJS-IJ Jewellers' Choice Design Award - 2016
- "ASIA'S MOST POPULAR BRANDS 2014 "
  World Consulting & Research Corporation (WCRC) 2014
- "BEST JEWELLERY COMPANY AWARD" Gems & Jewellery Trade Council of India Excellence Awards - 2014







Saurav Banerjee Chief Financial Officer Tribhovandas Bhimji Zaveri Limited +91 022 30735000 saurav.banerjee@tbzoriginal.com

# DICKENSON

Manasi Bodas / Nilesh Dalvi IR Consultant Dickenson +91 9821043510 / 9819289131 Manasi.bodas@dickensonir.com nilesh.dalvi@dickensonir.com